



PREVIOUS OPTION - BUILDING B VIEW FROM NORTH WEST

PROPOSED OPTION - BUILDING B VIEW FROM NORTH WEST

ALTIS PROPERTY PARTNERS 60 CASTLEREAGH STREET, SYDNEY NSW 2000 ALTS
PROPERTY PARTNERS

Rev Date Approved by Revision Notes
A 16.17.18 JMC Issued for DA Submission
B 08.02.19 JMC Issue for Modified DA Submission

The Kingsway 678-682 Kingsway Miranda NSW 2228 Australia Drawing Title 3D VIEWS

Perspective 04

TURNER DA-900-004 **Development Application** 





PREVIOUS OPTION - BUILDING A VIEW FROM SOUTH WEST

PROPOSED OPTION - BUILDING A VIEW FROM SOUTH WEST

Rev Date Approved by Revision Notes
A 08.02.19 JMC Issue for Modified DA Submission

Project Title
The Kingsway
678-682 Kingsway Miranda NSW 2228 Australia

Drawing Title
3D VIEWS

Perspective 05

 Scale
 Project No.
 Drawn by
 North


 N/A
 18018
 TURNER

 Status
 Dwg No.
 Rev

 Development Application
 DA-900-005
 A

TURNER

evel 7 ONE Oxford Street T +
arlinghurst NSW 2010 F +

















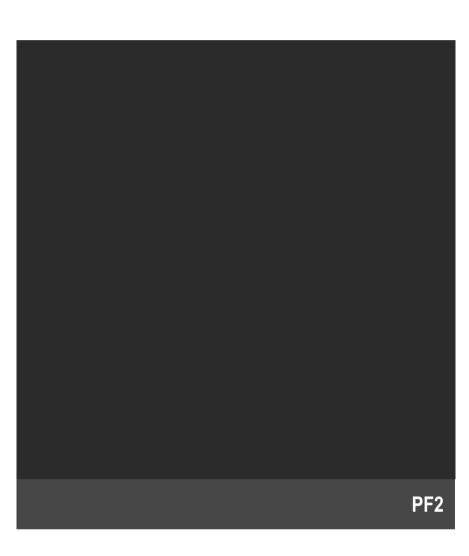



















- BAL1 Balustrade Type 1: Fixed vertical metal fins. Finish to match PCF1.
- Balustrade Type 2: In-Situ concrete spandrel. Finish to match PF1. BAL3 Balustrade Type 3: In-Situ concrete spandrel. Finish to match PF2.
- Brick Type 1: White Face brick similar in colour to Bowral 'Chillingham White'.
- BRK2 Brick Type 2: Charcoal Face brick similar in colour to Austral 'Gaudi'.
- CLD1) Cladding Type 1: Metal cladding system with feature vertical rib detail, similar to Lysaght Longline 305 profile. Finish similar to Colorbond 'Surfmist'.
- COF2) Concrete Off-form finish, Type 2: Insitu Concrete, paint colour to match PF1. CLD2 Cladding Type 2: Metal cladding system with feature vertical rib detail, similar to Lysaght Longline 305 profile. Finish similar to Colorbond 'Woodland Grey'. COF3) Concrete Off-form finish, Type 3: Insitu Concrete, paint colour to match PF2.
- CLD3) Cladding Type 3: Metal cladding system. Colour similar to PCF1.
- - GC1 Glass, clear. Framing system, decorative powder coated aluminium frame. Colour and finish equal to PCF1.
    - GC2 Glass, opaque. Framing system, decorative powder coated aluminium frame. Colour and finish equal to PCF1.

COF1 Concrete Off-form finish, Type 1: Insitu Concrete, natural finish.

- GC3 Glass, clear. Framing system, decorative powder coated aluminium frame with projecting bay window. Colour and finish
- equal to PCF1.
- Glass, clear. Framing system, decorative powder coated aluminium frame with projecting angle bay window. Colour and finish equal to PCF1.
- GC5 Glass, clear. Framing system, decorative powder coated aluminium frame with projecting angle bay window. Colour and finish equal to PCF2. Vertical metal louvre system, similar to 160 x 25 ellipsoid profile, Powdercoat finish to
- Vertical metal louvre system, similar to 160 x 25 ellipsoid profile, Powdercoat finish to
- match PCF1. PCF1 Powder coat finish, Type 1: Colour and finish similar to Dulux Electro Black.
- PCF2 Powder coat finish, Type 2: Colour and finish similar to Dulux Electro White.
- PF1: Paint finish type 1: Finish similar to Dulux 'Natural White'. PF2: Paint finish type 2: Finish similar to Dulux 'Black Caviar'.
- Screen Type 1: Decorative feature full height vertical metal screen. Powdercoat finish to match
- SC2 Screen Type 2: Decorative Statistics Sciences Wire screen, used as a climbing frame to Screen Type 2: Decorative stainless steel tensile
- SC3 Screen Type 3: Decorative vertical metal screen. Powdercoat finish to match PCF1.
- Screen Type 4: Solid metal louvre screen. Powder coat finish to match PCF2.
- SC5 Screen Type 5: Decorative metal screen with integral gate, height varies. Powder coat finish to match PCF1.
- (SNG1) Building identification signage to later detail.
- (LND1) Feature landscape element: Planter to balcony edge. Refer to landscape architect's drawings for plant types.

THIS DRAWING IS COPYRIGHT © OF TURNER. NO REPRODUCTION WITHOUT PERMISSION. UNLESS NOTED OTHERWISE THIS DRAWING IS NOT FOR CONSTRUCTION. ALL DIMENSIONS AND LEVELS ARE TO BE CHECKED ON SITE PRIOR TO THE COMMENCEMENT OF WORK. INFORM TURNER OF ANY DISCREPANCIES FOR CLARIFICATION BEFORE PROCEDING WITH WORK. DRAWINGS ARE NOT TO BE SCALED. USE ONLY FIGURED DIMENSIONS. REFER TO CONSULTANT DOCUMENTATION FOR FURTHER INFORMATION.

MURDOCH —— P R O J E C T S ——

MURDOCH PROJECTS PTY LTD 5 MADDENS LANE, COLDSTREAM VIC 3770





The Kingsway 678-682 Kingsway Miranda NSW 2228 Australia Materials Board

DA-990-001

**TURNER** 

DLCS Quality Endorsed Company ISO 9001:2008, Registration Number 20476 Nominated Architect: Nicholas Turner 6695, ABN 86 064 084 911